

Safeguarding your Research





Table of Contents

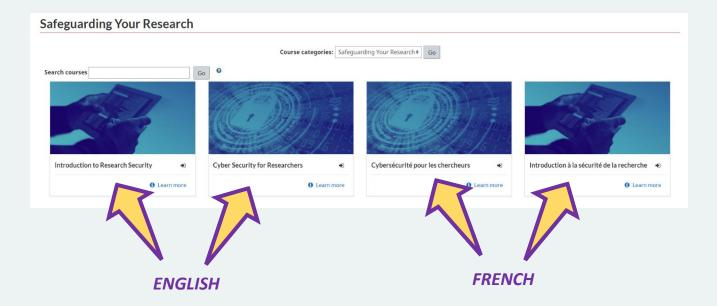
The 2 courses	. 3
Login Options to access the courses	. 3
Login via GCKey	. 4
Enroll in the course	. 8



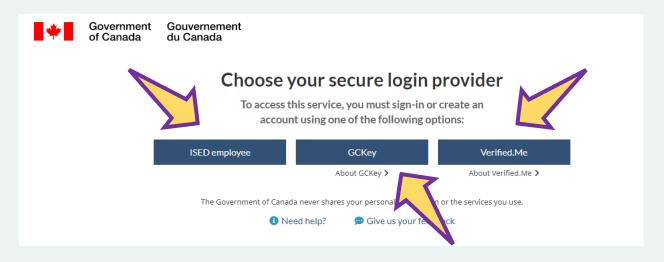


The 2 courses

Introduction to Research Security and Cyber Security for Researchers are available in English and French



Login Options to access the courses



CLICK ON ANY OF YOUR PREFERRED OPTION.

IN THIS GUIDE, WE WILL PROCEED USING GCKey

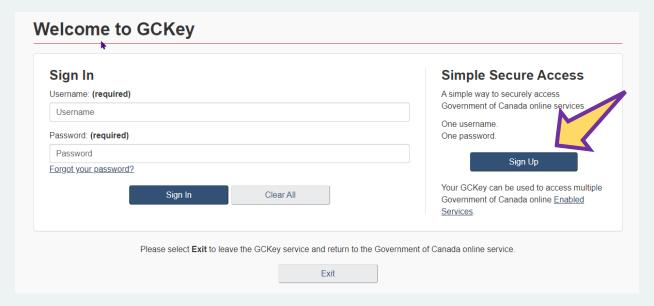


Login via GCKey

Step (1)

Click on "Sign Up".

If you already have an account, you can simply enter your credentials and Sign in. Skip the steps below and proceed to "Enroll in the course".



Step (2)

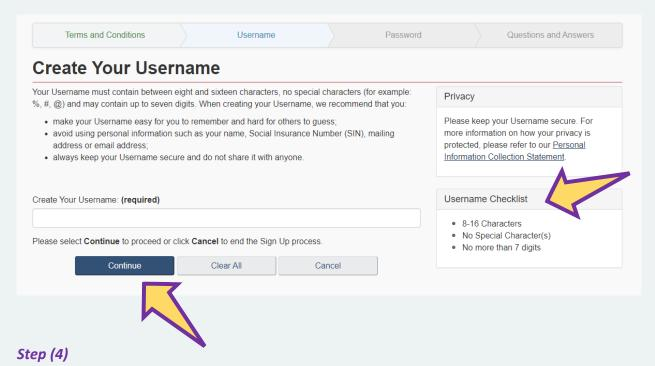
- Read the Terms and Conditions of Use
- Click on "I accept" or "I decline" as per your choice



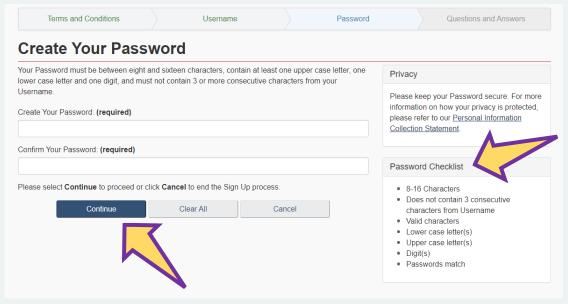


Step (3)

- If you accepted the terms and conditions, you could now create your username by respecting the Username Checklist/guideline:
 - o 8-16 Characters
 - No Special Character(s)
 - No more than 7 digits
- Click on "Continue"



- You can now enter your password by respecting the Password Checklist/Guideline
- You must enter the same password twice and then click on "Continue"

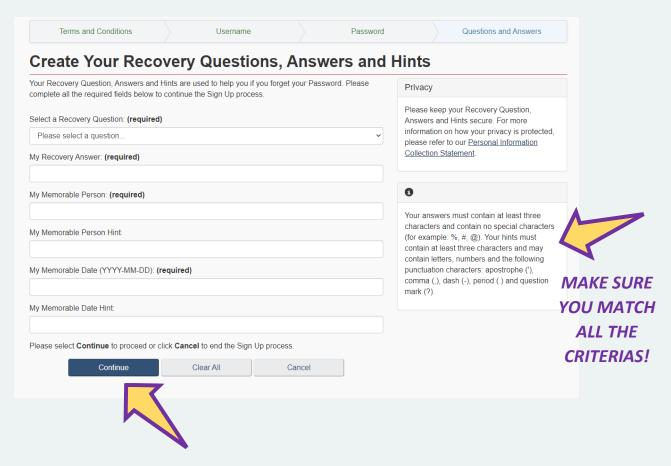


MAKE SURE YOU MATCH ALL THE CRITERIAS!



Step (5)

- You must now select a Recovery Question, enter its answer
- You must also enter the answer for your Memorable Person and Date with some hints which can be help you remember the answer in the future, but the hints are not mandatory
- Remember to follow the Answer guideline
- Click on "Continue"



Step (6)

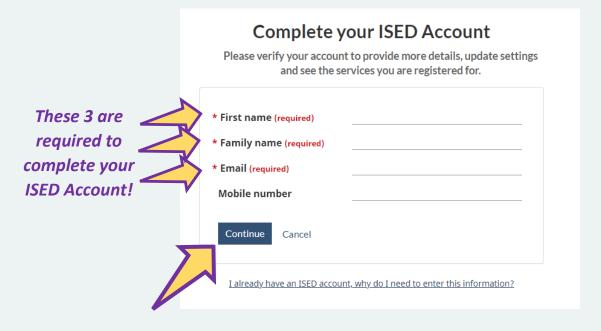
Nearly done! Click on "Continue"



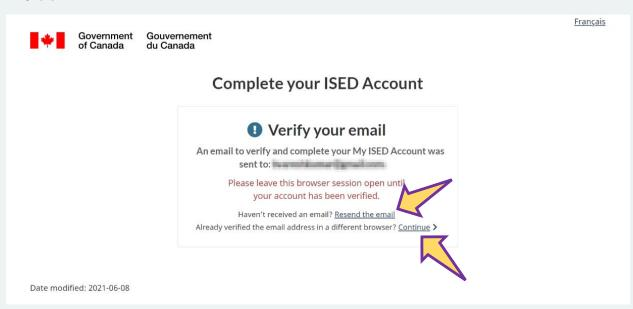


Step (7)

- Enter the information in the required fields and your Mobile Number if you wish
- Click on "Continue"



Step (8)



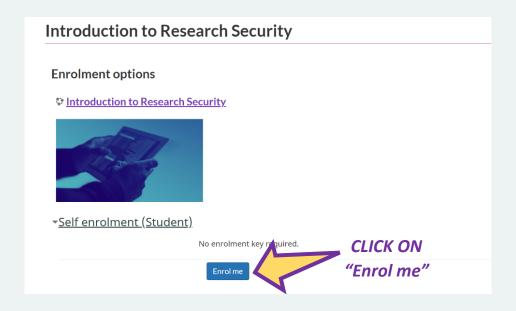
- Verify your email by clicking on "Create a My ISED Account"
- You may need to check in spam or any other section if you do not see the email directly in your main inhox
- You may need to click on "Resend the email" or "Continue" as suitable
- ALL SET NOW!

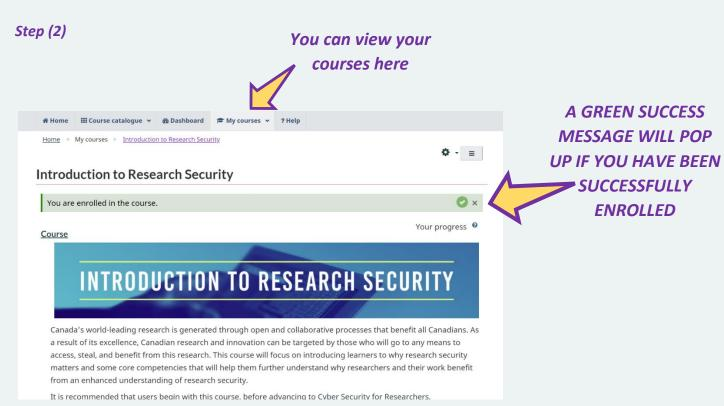


Enroll in the course

It has been recommended to complete the course "Introduction to Research Security" first and then proceed with "Cyber Security for Researchers".

Step (1)







Step (3)

You can complete the course! And do the same for the <u>Cyber Security for Researchers</u> once <u>Introduction to Research Security</u> is done.

It is recommended that users begin with this course, before advancing to Cyber Security for Researchers.

While a certificate is offered within the course, the official certificate of completion is on this page.

Introduction to Research Security

Introduction to Research Security Certificate of Completion

Restricted Not available unless: The activity Introduction to Research Security is marked complete

Restricted Not available unless: The activity Introduction to Research Security is marked complete

Introduction to Research Security Survey

Restricted Not available unless: The activity Introduction to Research Security is marked complete

Thank you for completing the course. Would you like to answer a quick six question survey to help improve our future learning activities?

PROTECT YOUR RESEARCH!



"Designed by slidesgo / Freepik"

END